Sacramento Emergency Rental Assistance Program

Monthly Report - March 2024



2024 Disbursement Summary

City March

Families Assisted: Total
Disbursement:
\$27,284

County March

Families Assisted: 16 Total
Disbursement:
\$180,066

Combined March

Families Assisted: 19 Total
Disbursement:
\$207,350

City Program to Date

Families Assisted: 5,887 Total
Assistance
Provided:
\$60,219,618

County Program to Date

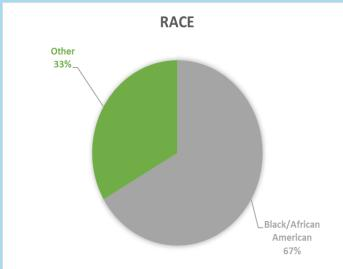
Families Assisted: 10,614 Total
Assistance
Provided:
\$123,074,160

Combined Program to Date

Families Assisted: 16,501 (36% City, 64% County) Total Assistance Provided: \$183,293,778

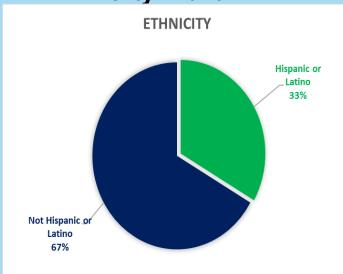
*Funded with \$1.5 million from other City funds



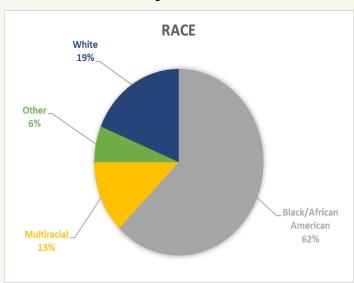


*Excludes < 1% No Response

City March

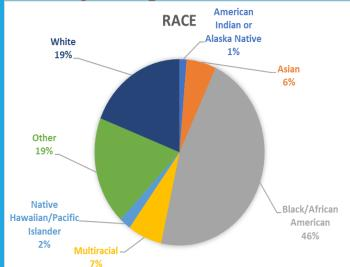


County March



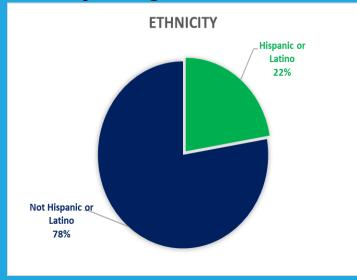
^{*}Excludes < 1% No Response

City Program to Date

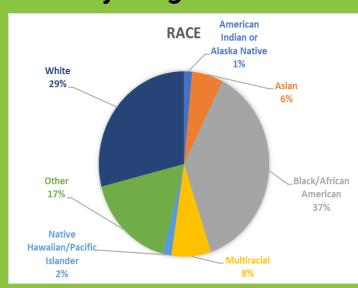


*Excludes < 1% No Response

City Program to Date

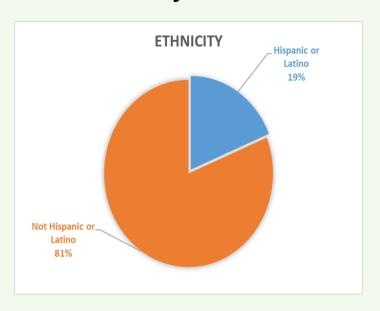


County Program to Date

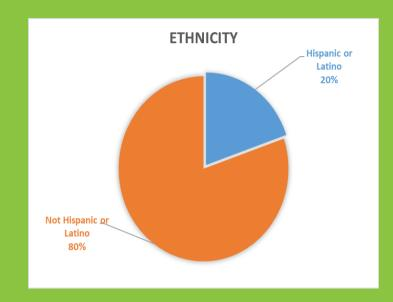


^{*}Excludes < 1% No Response

County March

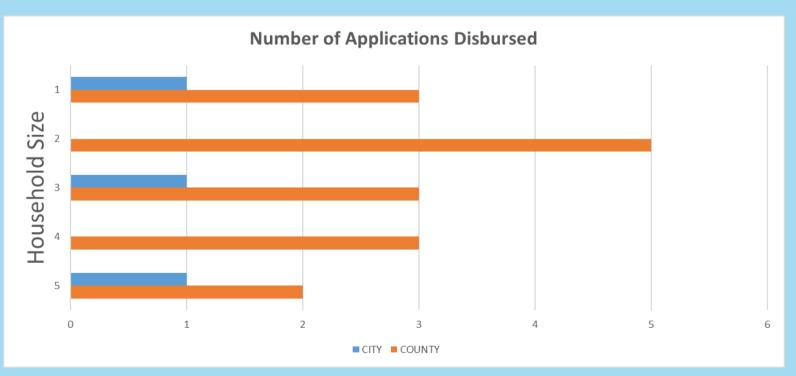


County Program to Date

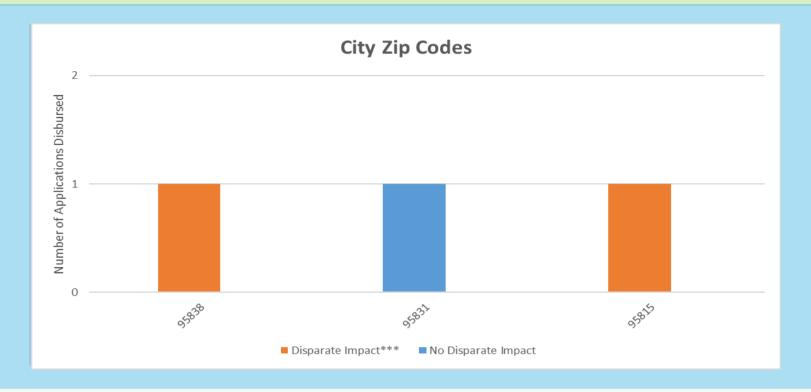


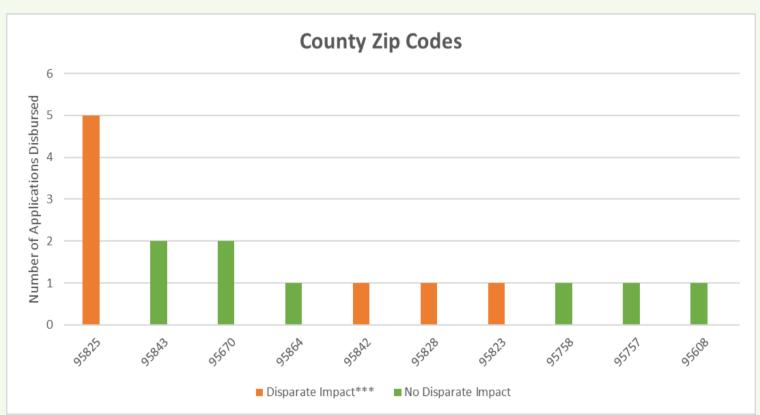
March Disbursements By Household Size

City/County



March Top Disbursement Zip Codes





***The SERA2 Program is utilizing the Centers for Disease Control and Prevention's (CDC) Social Vulnerability Index (SVI) which evaluates 15 social factors grouped by socioeconomic status, household composition and disability, minority status and language, and housing type and transportation to calculate the social vulnerability score to identify communities disproportionately impacted by COVID-19.

SERA Spotlight

"SERA program has been a lifesaver for me and my children. Many nights I was stressed out praying not to be homeless. So worried about having to be homeless losing all of my things and or having to sleep in a car. They helped pay 9 months of all of my back rent that I owed to the landlord. I am so thankful, this is such a wonderful program." ~ Tenant



www.shra.org/sera March/2024