Sacramento Emergency Rental Assistance Program

Monthly Report - November 2023



2023 Disbursement Summary

City November

Families Assisted: Total
Disbursement:
\$17,240.62

County November

Families Assisted: 31 Total Disbursement: \$228,906.14

Combined November

Families Assisted: 33 Total
Disbursement:
\$246,146.76

City Program to Date

Families Assisted: 5,884 Total Assistance Provided: \$60,086,530.26

County Program to Date


Families Assisted: 10,601 Total Assistance Provided: \$122,412,514.12

Combined Program to Date

Families Assisted: 16,485 (36% City, 64% County) Total Assistance Provided: \$182,499,044.38*

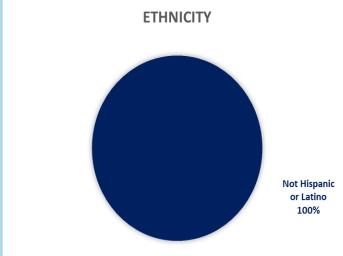
*Funded with \$1.5 million from other City funds

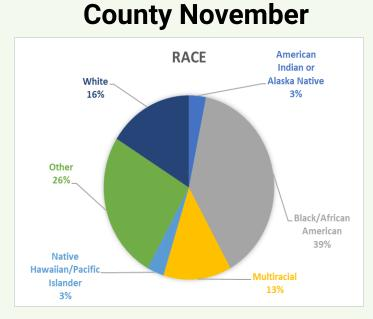
City November



*Excludes < 1% No Response

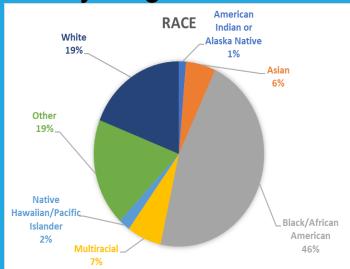
City November



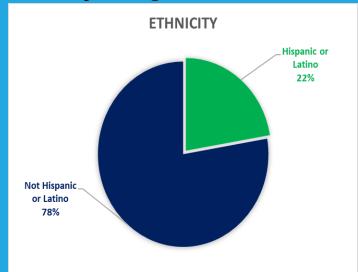


^{*}Excludes < 1% No Response

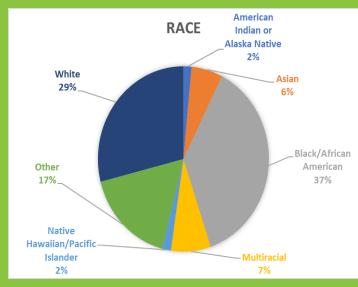
City Program to Date



*Excludes < 1% No Response City Program to Date

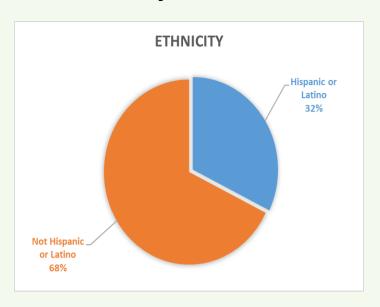


County Program to Date

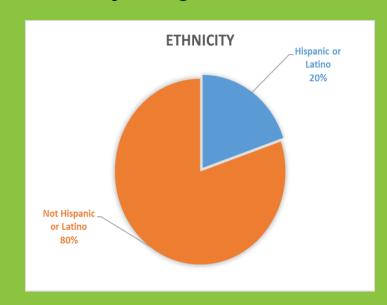


^{*}Excludes < 1% No Response

County November

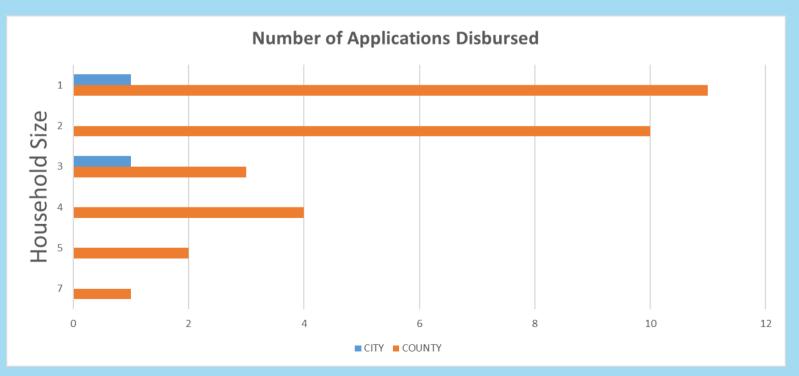


County Program to Date

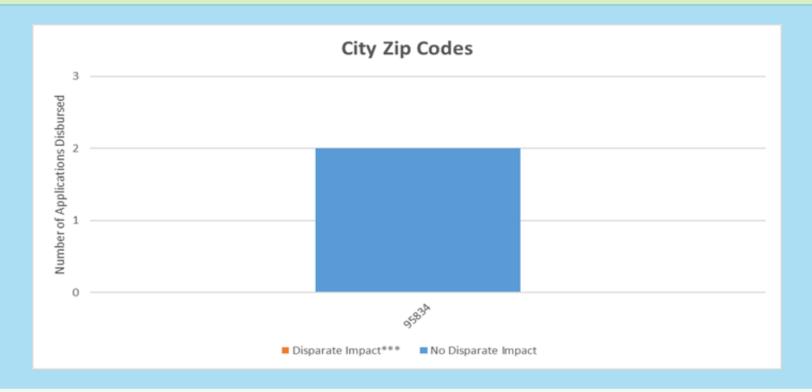


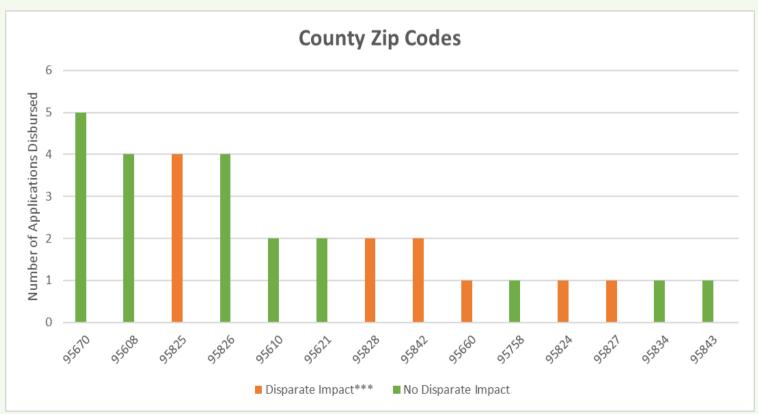
November Disbursements By Household Size

City/County



November Top Disbursement Zip Codes





^{***}The SERA2 Program is utilizing the Centers for Disease Control and Prevention's (CDC) Social Vulnerability Index (SVI) which evaluates 15 social factors grouped by socioeconomic status, household composition and disability, minority status and language, and housing type and transportation to calculate the social vulnerability score to identify communities disproportionately impacted by COVID-19.

SERA Spotlight

"Being on the brink of eviction with no where to go is an uncomfortable place to be. SERA stayed in contact, kept us updated and provided professional assistance from beginning to end. We are truly grateful for not only the SERA Program, but the SHRA/SERA staff too. Thank you." ~Tenant



www.shra.org/sera November/2023