Sacramento Emergency Rental Assistance Program

Monthly Report - July 2023



2023 Disbursement Summary

City July

Families Assisted: 12 Total
Disbursement:
\$133,901.43

County July

Families Assisted: 548 Total Disbursement: \$1,736,367.31

Combined July

Families Assisted: 560 Total Disbursement: \$1,870,268.74

City Program to Date

Families Assisted: 5,881 Total
Assistance
Provided:
\$59,827,358.77

County Program to Date

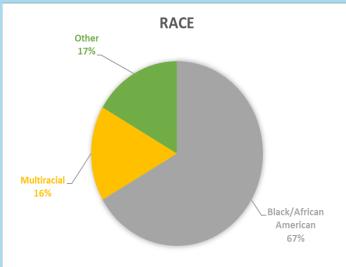
Families Assisted: 10,340 Total Assistance Provided: \$118,405,884.42

Combined Program to Date

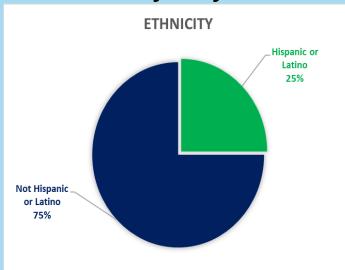
Families Assisted: 16,221 (36% City, 64% County) Total Assistance Provided: \$178,233,243.19

*Funded with \$1,460,287.31 from CARES

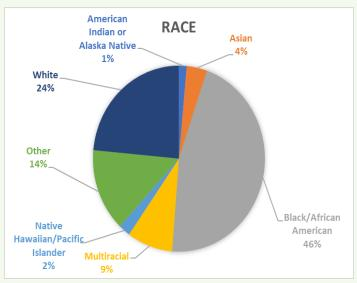




*Excludes < 1% No Response **City July**

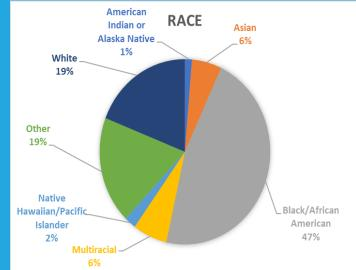


County July

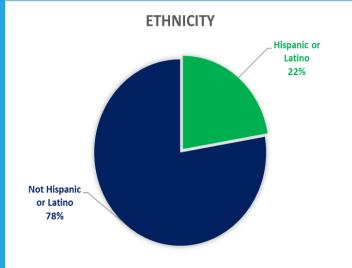


^{*}Excludes < 1% No Response

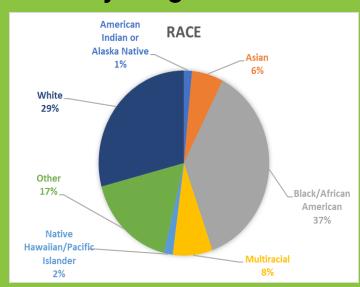
City Program to Date



City Program to Date

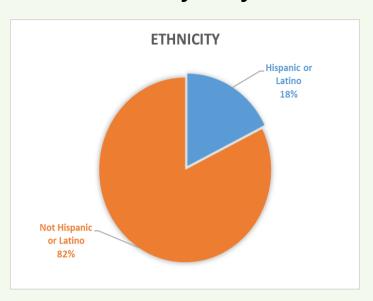


County Program to Date

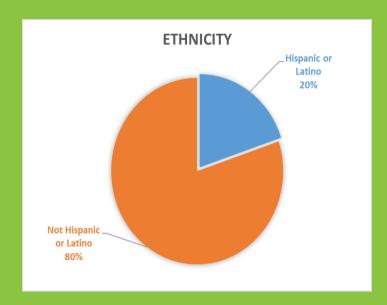


^{*}Excludes < 1% No Response

County July

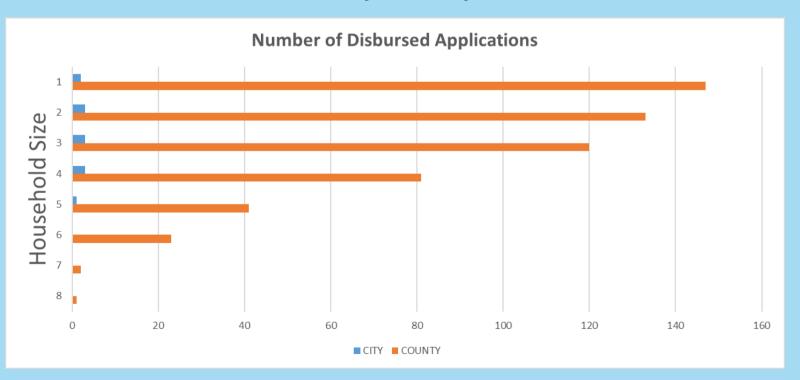


County Program to Date

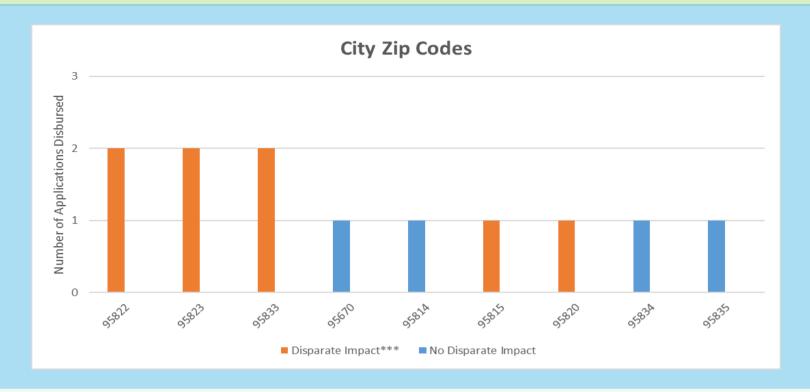


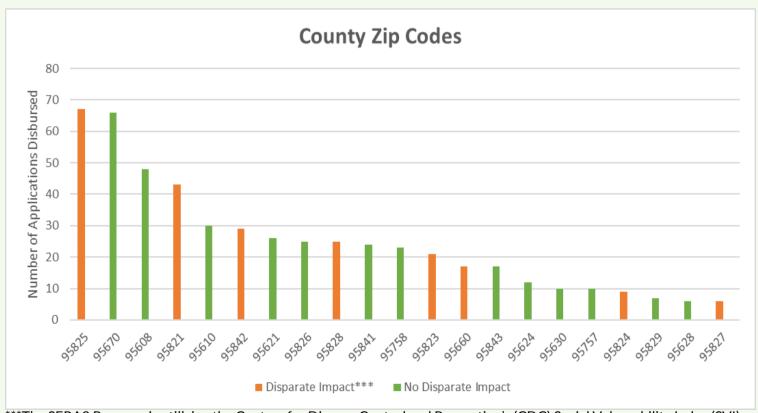
July Disbursements By Household Size

City/County



July Top Disbursement Zip Codes





***The SERA2 Program is utilizing the Centers for Disease Control and Prevention's (CDC) Social Vulnerability Index (SVI) which evaluates 15 social factors grouped by socioeconomic status, household composition and disability, minority status and language, and housing type and transportation to calculate the social vulnerability score to identify communities disproportionately impacted by COVID-19.

SERA Spotlight

"Sera Program assisted me in my very lowest struggles in life & is very professional in the response of the applications on line through email. Very on time & has a lot of reliable people helping each other for the people who are in need of assistance. Thank you & I Salute to All!

Kudos to the team!" ~ Tenant



www.shra.org/sera July/2023