







Volunteers of America® NORTHERN CALIFORNIA & NORTHERN NEVADA

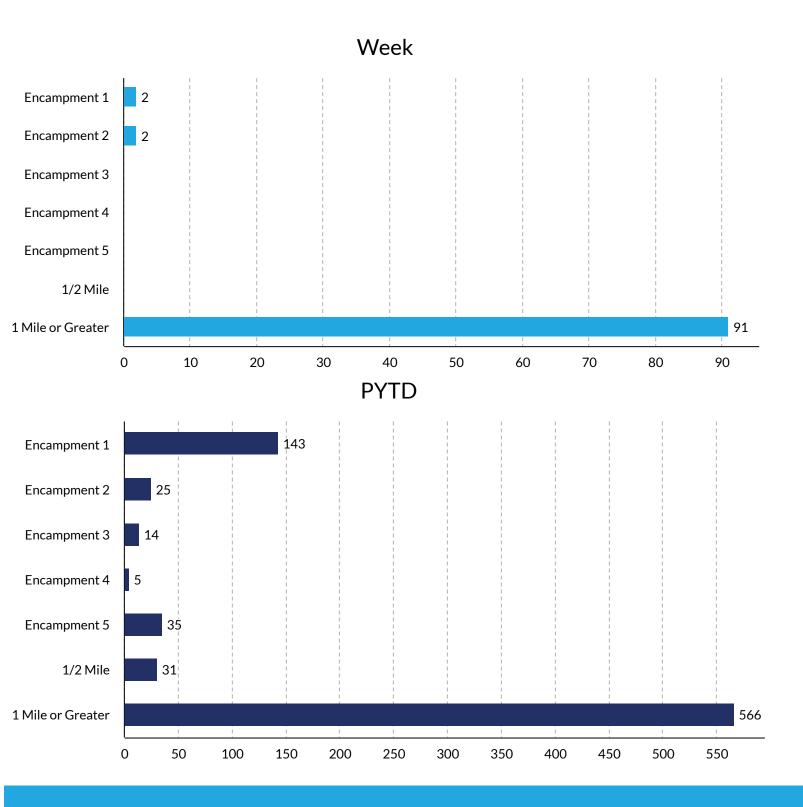
X-Street Navigation Center

Opened September 21, 2021

Weekly Report-June 21 to June 27, 2023

	Beds Filled %	Gender	Age	Animals	Services: Meals and Bed Nights
As of June 27th, 2023 95 Guests	95%	Female18Male76No Single Gender0Transgender1Questioning0Client Doesn't Know0Client Refused0	18-24025-341935-543855-612562+13	12	Meals 3,552 Bed Nights 664
Project Year to E (PYTD) 819 Guests	Date	Female257Male553No Single Gender5Transgender4Questioning0Client Doesn't Know0Client Refused0	18-24 15 25-34 140 35-54 390 55-61 162 62+ 112	51	Meals 274,215 Bed Nights 48,858

Admitted Encampments



Admitted Encampments:

Refers to the different parts of the city where Guests were found living prior to entry into the shelter.

Defined Terms

Encampment 1 Located near X Street and Alhambra.

Encampment 2 Located near 26th and X Street.

Encampment 3 Located near W Street and Alhambra.

Encampment 4 Located near 30th and T Street.

Encampment 5 Located near Broadway and Alhambra.

1/2 Mile The guests previously lived in an uninhabitable area less than 1/2 mile outside of the shelter.

1 Mile or Greater The guests previously lived in an uninhabitable area 1 mile or greater outside of the shelter.

Weekly Services

0

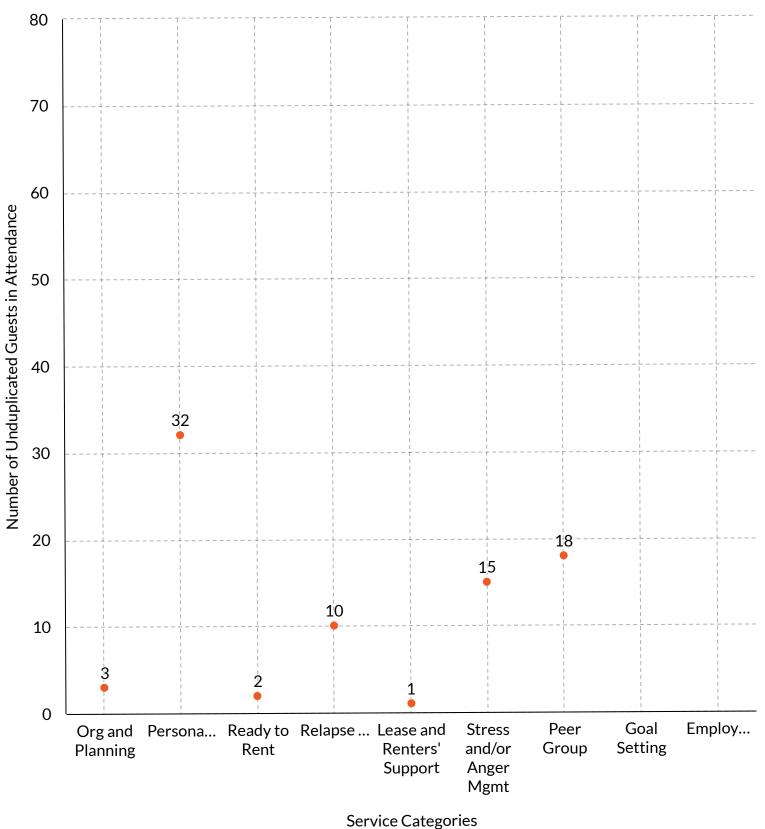


Service Category

Income and Benefits Assistance 📕 Employment 📕 Housing Assistance 📕 Mental Health Support

Each Service Category is comprised of a multitude of services that are available to the guests. A guest may receive multiple services recorded under one category based on their need. The total count of possible guests will reflect the fluctuation of all guests throughout the time frame captured, which may surpass the end of week "in-house count".

Weekly Workshops



Each Service Category is comprised of a multitude of services that are available to the guests. A guest may receive multiple services recorded under one category based on their need. The total count of possible guests will reflect the fluctuation of all guests throughout the time frame captured, which may surpass the end of week "in-house count".

Project Year to Date **Successes**


Employed

90 of 819

24 of 724

Housed

240 of 724



PYTD Success Terms

(724 guests have exited PYTD)

Housed:

Guests that exited and obtained temporary, transitional or permanent housing as of project year to date.

Permanent Housing:

The guest must be the tenant on a lease (or sublease) for an initial term of at least one year that is renewable and is terminable only for cause.

Temporary Housing:

The guest declares they are living on a temporary basis with family or friends.

Transitional Housing:

The guest lives in housing for a defined time period and may include supportive services.

Institution:

The guest lives in:

- Foster Care Home or Foster Care Group Home
- Psychiatric Hospital or other Psychiatric Facility
- Substance Abuse Treatment Facility or Detox Center
- Hospital or Residential Non-Psychiatric Medical Facility
- Jail, Prison or Juvenile Detention Facility
- Residential Project or Halfway House with no homeless criteria
- Long-term Care Facility or Nursing Home

Employed:

Guests that arrived employed at time of intake or gained employment during their stay at the shelter as of project year to date.

Exited with Gained Income:

Guests that exited and gained income (employment, benefits, pension, retirement, etc.) during their stay at the shelter as of project year to date.



All SHRA reports are accessible on the SHRA.org website, under Find Housing-Emergency Housing and Homeless Resources- X Street Navigation Center: https://www.shra.org/x-street-navigation-center/

Please refer all inquiries to SHRA Homeless Innovations Department: Shelter Information (916) 440-1382 <u>HIQuestions@shra.org</u>

All data is pulled from the Homeless Management Information System and represents a snapshot in time. Data is subject to change as it is reviewed and corrected.