







Volunteers of America® NORTHERN CALIFORNIA & NORTHERN NEVADA

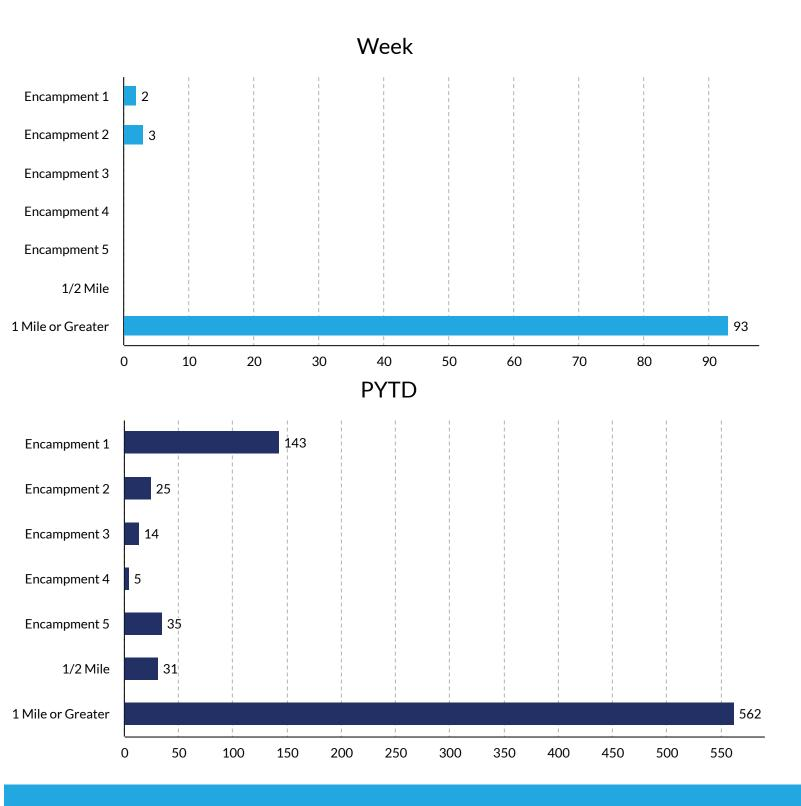
X-Street Navigation Center

Opened September 21, 2021

Weekly Report-June 14 to June 20, 2023

| | Beds Filled % | Gender | Age | Animals | Services: Meals and Bed Nights |
|---|------------------|--|--|---------|------------------------------------|
| As of June 20th, 2023 98 Guests | <mark>98%</mark> | Female20Male77No Single Gender0Transgender1Questioning0Client Doesn't Know0Client Refused0 | 18-24025-341835-544255-612562+13 | 12 | Meals 3,368 Bed Nights 683 |
| Project Year to E (PYTD) 815 Guests | Date | Female256Male550No Single Gender5Transgender4Questioning0Client Doesn't Know0Client Refused0 | 18-24 15 25-34 138 35-54 389 55-61 161 62+ 112 | 51 | Meals 270,663 Bed Nights 48,194 |

Admitted Encampments



Admitted Encampments:

Refers to the different parts of the city where Guests were found living prior to entry into the shelter.

Defined Terms

Encampment 1 Located near X Street and Alhambra.

Encampment 2 Located near 26th and X Street.

Encampment 3 Located near W Street and Alhambra.

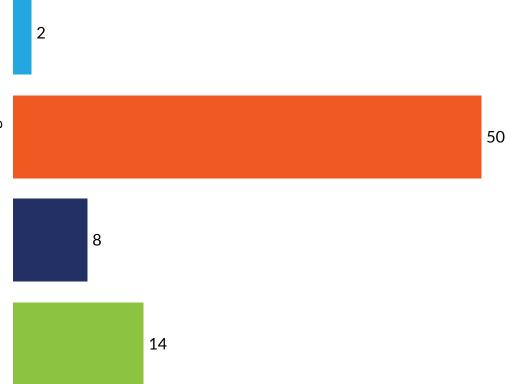
Encampment 4 Located near 30th and T Street.

Encampment 5 Located near Broadway and Alhambra.

1/2 Mile The guests previously lived in an uninhabitable area less than 1/2 mile outside of the shelter.

1 Mile or Greater The guests previously lived in an uninhabitable area 1 mile or greater outside of the shelter.

Weekly Services

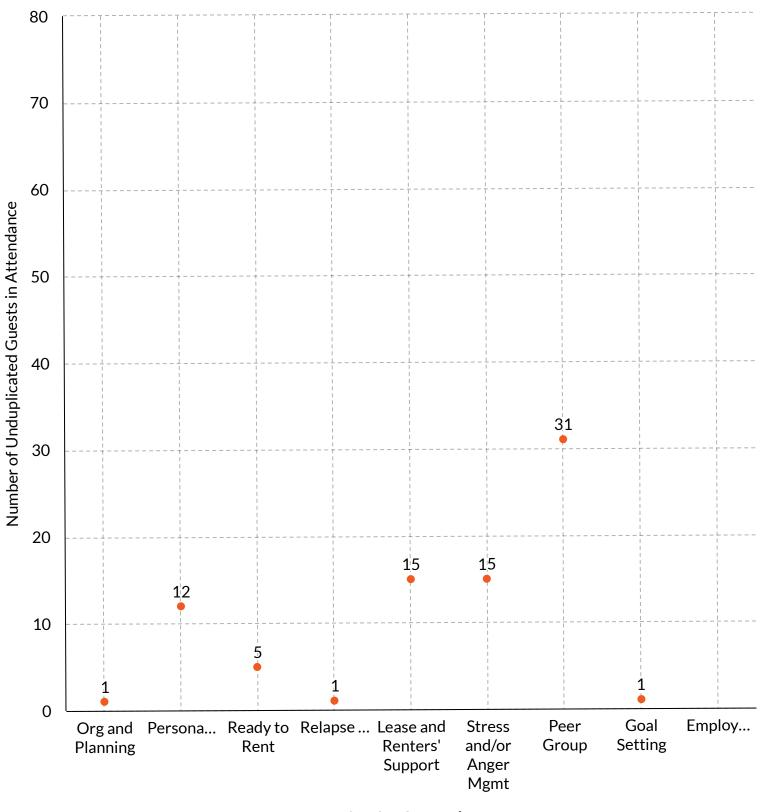


Service Category

Income and Benefits Assistance 📕 Employment 📕 Housing Assistance 📕 Mental Health Support

Each Service Category is comprised of a multitude of services that are available to the guests. A guest may receive multiple services recorded under one category based on their need. The total count of possible guests will reflect the fluctuation of all guests throughout the time frame captured, which may surpass the end of week "in-house count".

Weekly Workshops



Service Categories

Each Service Category is comprised of a multitude of services that are available to the guests. A guest may receive multiple services recorded under one category based on their need. The total count of possible guests will reflect the fluctuation of all guests throughout the time frame captured, which may surpass the end of week "in-house count".

Project Year to Date Successes

Employed

89 of 815

Housed

236 of 717



24 of 717

| 125 | Permanent Housing |
|-----|----------------------|
| 43 | Transitional Housing |
| 48 | Temporary Housing |
| 20 | Institution |

PYTD Success Terms

(717 guests have exited PYTD)

Housed:

Guests that exited and obtained temporary, transitional or permanent housing as of project year to date.

Permanent Housing:

The guest must be the tenant on a lease (or sublease) for an initial term of at least one year that is renewable and is terminable only for cause.

Temporary Housing:

The guest declares they are living on a temporary basis with family or friends.

Transitional Housing:

The guest lives in housing for a defined time period and may include supportive services.

Institution:

The guest lives in:

- Foster Care Home or Foster Care Group Home
- Psychiatric Hospital or other Psychiatric Facility
- Substance Abuse Treatment Facility or Detox Center
- Hospital or Residential Non-Psychiatric Medical Facility
- Jail, Prison or Juvenile Detention Facility
- Residential Project or Halfway House with no homeless criteria
- Long-term Care Facility or Nursing Home

Employed:

Guests that arrived employed at time of intake or gained employment during their stay at the shelter as of project year to date.

Exited with Gained Income:

Guests that exited and gained income (employment, benefits, pension, retirement, etc.) during their stay at the shelter as of project year to date.



All SHRA reports are accessible on the SHRA.org website, under Find Housing-Emergency Housing and Homeless Resources- X Street Navigation Center: https://www.shra.org/x-street-navigation-center/

Please refer all inquiries to SHRA Homeless Innovations Department: Shelter Information (916) 440-1382 <u>HIQuestions@shra.org</u>

All data is pulled from the Homeless Management Information System and represents a snapshot in time. Data is subject to change as it is reviewed and corrected.