Sacramento Emergency Rental Assistance Program

Monthly Report - December 2022



2022 Disbursement Summary

City December

Families Assisted: Total Disbursement: \$1,211,056.08

County December

Families Assisted: 741 Total Disbursement: \$4,694,293.99

Combined December

Families
Assisted:
853
(13% City,
87% County)

Total Disbursement: **\$5,905,350.07**

City Program to Date

Families Assisted: 5,860 Total
Assistance
Provided:
\$59,039,862.42

County Program to Date

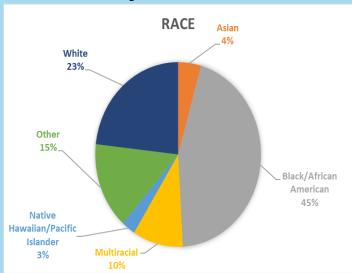
Families Assisted: 9,507 Total
Assistance
Provided:
\$102,151,220.73

Combined Program to Date

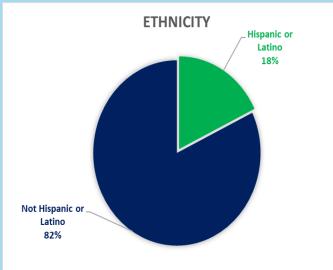
Families Assisted: 15,367 (38% City, 62% County) Total
Assistance
Provided:
\$161,191,083.15

*Funded with \$1.436.688.89 from CARES

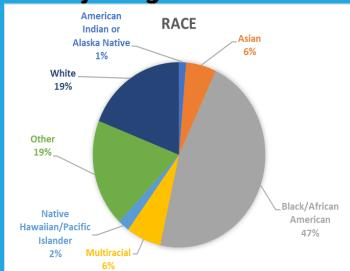
City December



*Excludes < 1% No Response City December

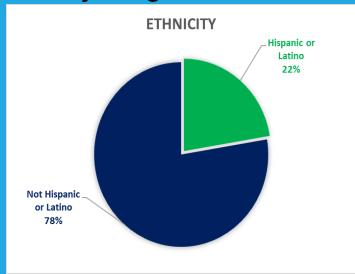


City Program to Date

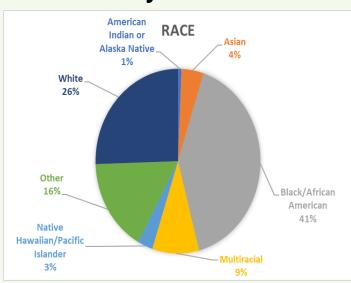


*Excludes < 1% No Response

City Program to Date

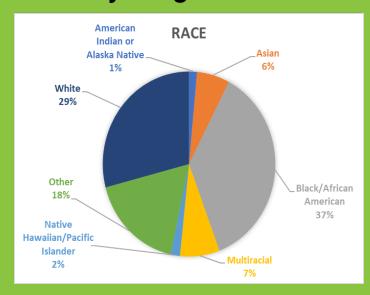


County December



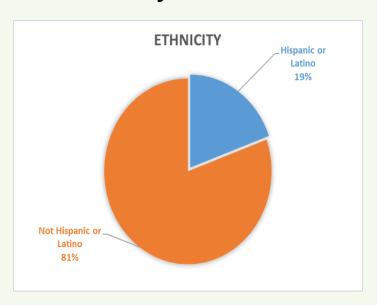
*Excludes < 1% No Response

County Program to Date

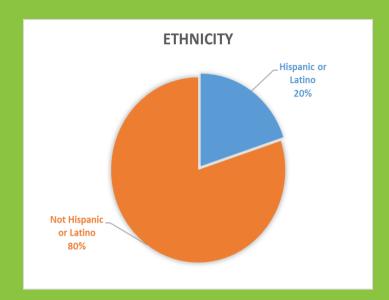


^{*}Excludes < 1% No Response

County December

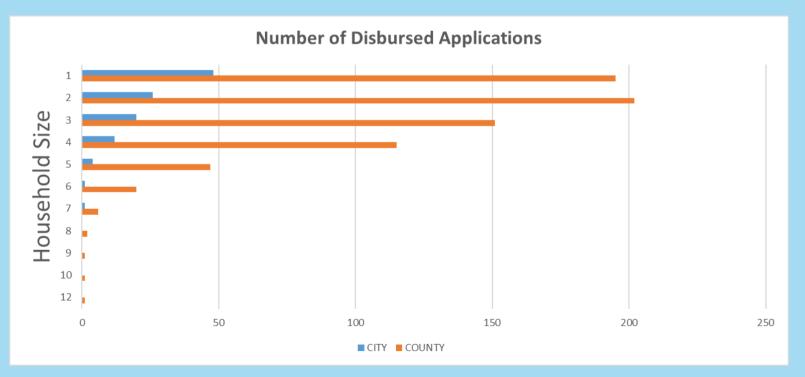


County Program to Date

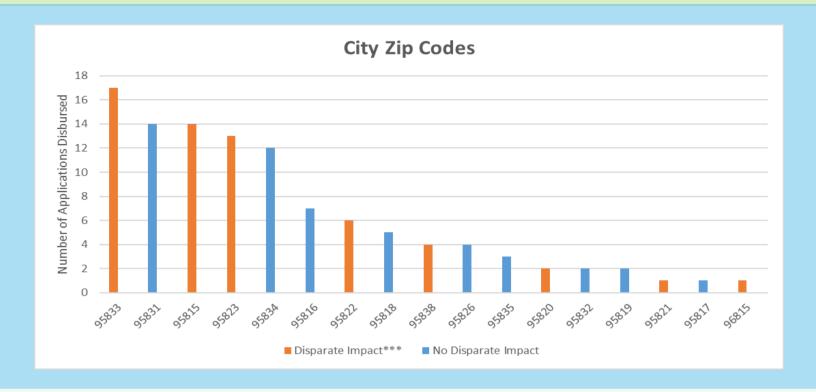


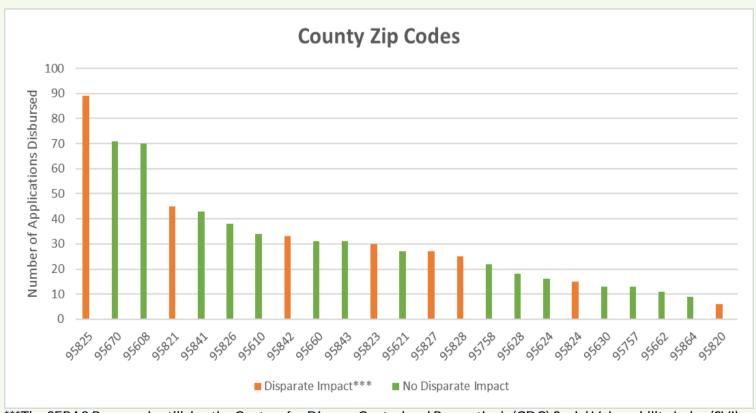
December Disbursements By Household Size

City/County



December Top Disbursement Zip Codes





***The SERA2 Program is utilizing the Centers for Disease Control and Prevention's (CDC) Social Vulnerability Index (SVI) which evaluates 15 social factors grouped by socioeconomic status, household composition and disability, minority status and language, and housing type and transportation to calculate the social vulnerability score to identify communities disproportionately impacted by COVID-19.

SERA Spotlight

"The SERA program saved my life if not for this program I would be homeless. I am elderly with health issues requiring me to be on oxygen 24 hrs a day and without a home I would be unable to continue my treatment. Thank you from the bottom of my heart this program is a true blessing." ~ Tenant



www.shra.org/sera December/2022