Sacramento Emergency Rental Assistance Program

Monthly Report - September 2022



2022 Disbursement Summary

City September

Families Assisted: 168 Total Disbursement: \$1,398,503.08

County September

Families Assisted: 1,323 Total Disbursement: \$8,713,043.85

Combined September

Families Assisted: 1,491 Total Disbursement: \$10,111,546.93

City Program to Date

Families Assisted: 5,841 Total
Assistance
Provided:
\$58,041,497.45

County Program to Date

Families Assisted: 8,900 Total
Assistance
Provided:
\$89,859,194.13

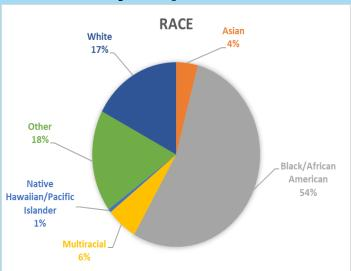
Combined Program to Date

Families Assisted: 14,741

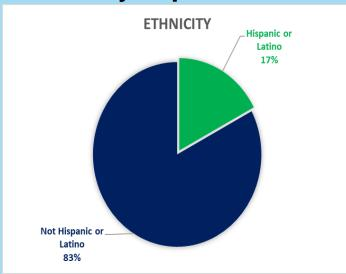
Total Assistance Provided: \$147,900,691.58

*Funded with \$1,436,688.89 from CARES

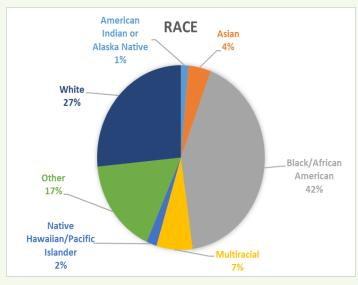
City September



*Excludes < 1% No Response
City September

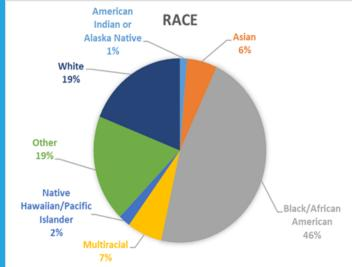


County September



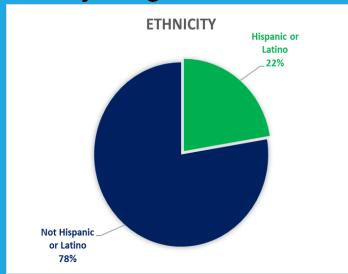
^{*}Excludes < 1% No Response



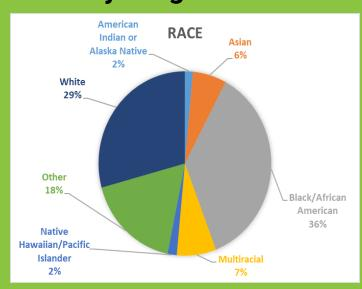


*Excludes < 1% No Response

City Program to Date

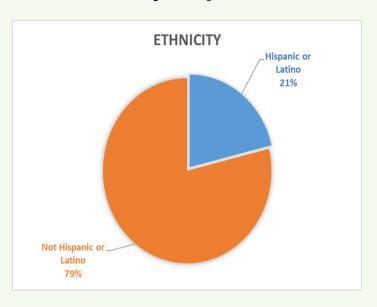


County Program to Date

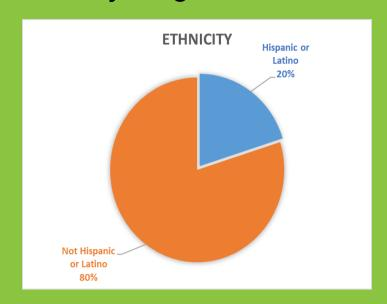


^{*}Excludes < 1% No Response

County September

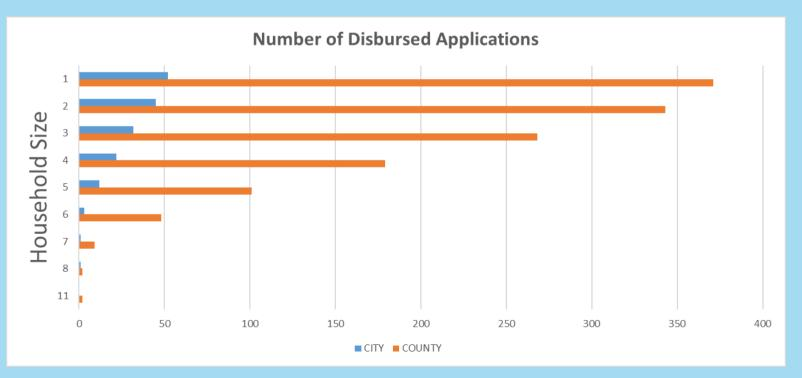


County Program to Date

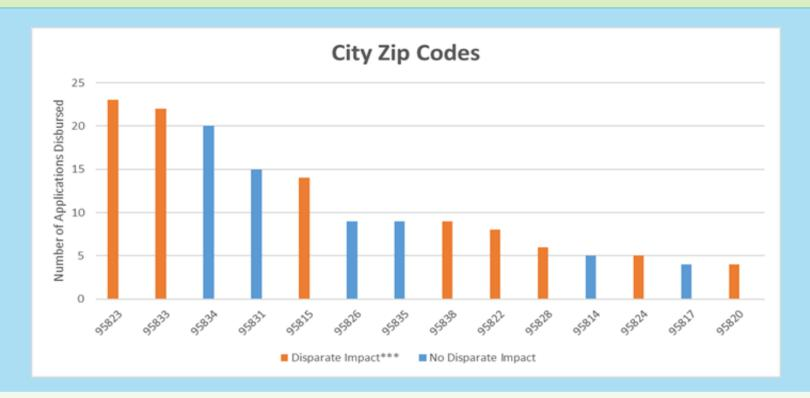


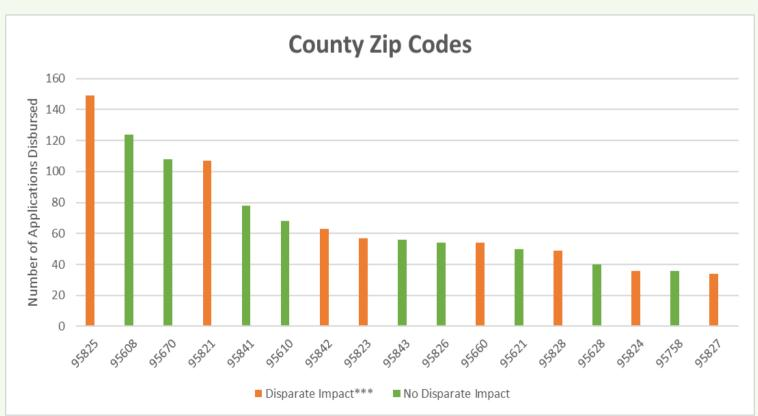
September Disbursements By Household Size

City/County



September Top Disbursement Zip Codes





***The SERA2 Program is utilizing the Centers for Disease Control and Prevention's (CDC) Social Vulnerability Index (SVI) which evaluates 15 social factors grouped by socioeconomic status, household composition and disability, minority status and language, and housing type and transportation to calculate the social vulnerability score to identify communities disproportionately impacted by COVID-19.

SERA Spotlight

You are being Appreciated on your Exceptional Job!! I would like to thank you from bottom of my heart for doing a outstanding job with my rental issue...Cannot thank you enough and you also took my stress away...Keep up your Excellence!!!! ~ Tenant



www.shra.org/sera September/2022