







X- Street Navigation Center

Opened September 21, 2021

Weekly Report-February 23 to March 1, 2022

	**Beds Filled %	Gender	Age		Animals	Services: Meals and Bed Nights
As of Mar. 1st, 2022 100 Guests	100%	Female 32 Male 67 No Single Gender 0 Transgender 1 Questioning 0 Client Doesn't Know 0 Client Refused 0	18-24 25-34 35-54 55-61 62+	5 17 41 24 13	14	Meals 2,922 Bed Nights 612
Project Year to (PYTD) 247 Guests		Female 81 Male 165 No Single Gender 0 Transgender 1 Questioning 0 Client Doesn't Know 0	18-24 25-34 35-54 55-61 62+	7 39 109 51 41	18	Meals 49,474 Bed Nights 10,379

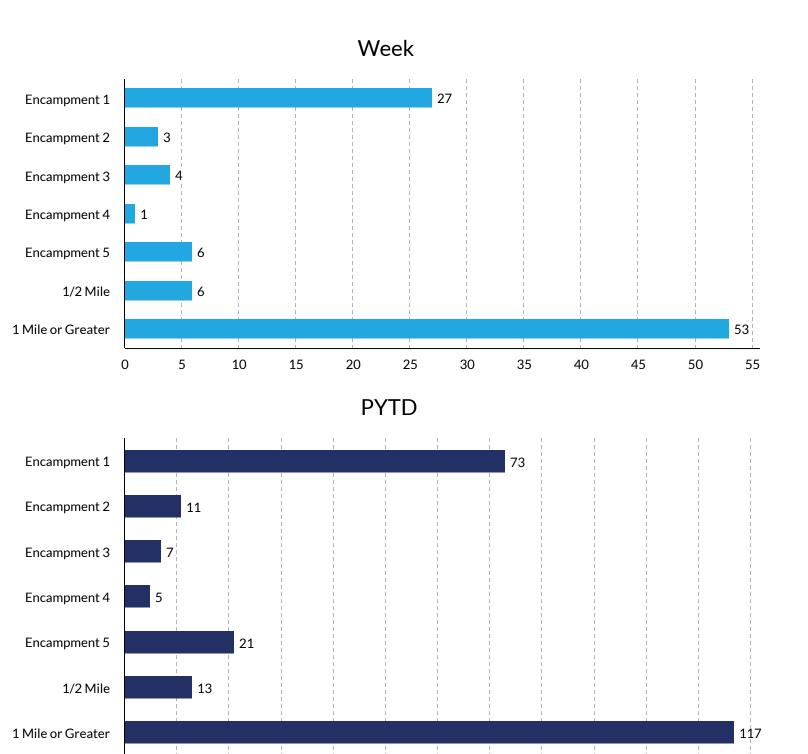
Animals:

The number of guest pets.

Client Refused

^{**}We are at 90% during the ramp up period, however at full capacity we will be able to house 100 guests.

Admitted Encampments



Admitted Encampments:

0

10

20

Refers to the different parts of the city where Guests were found living prior to entry into the shelter.

40

50

60

70

90

100

110

120

Defined Terms

Encampment 1Located near X Street and Alhambra.

Encampment 2

Located near 26th and X Street.

Encampment 3Located near W Street and Alhambra.

Encampment 4

Located near 30th and T Street.

Encampment 5

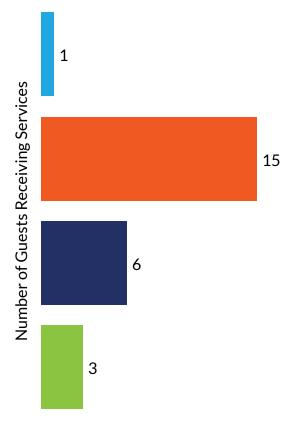
Located near Broadway and Alhambra.

1/2 Mile The guests previously lived in an uninhabitable area less than 1/2 mile outside of the shelter.

1 Mile or Greater

The guests previously lived in an uninhabitable area 1 mile or greater outside of the shelter.

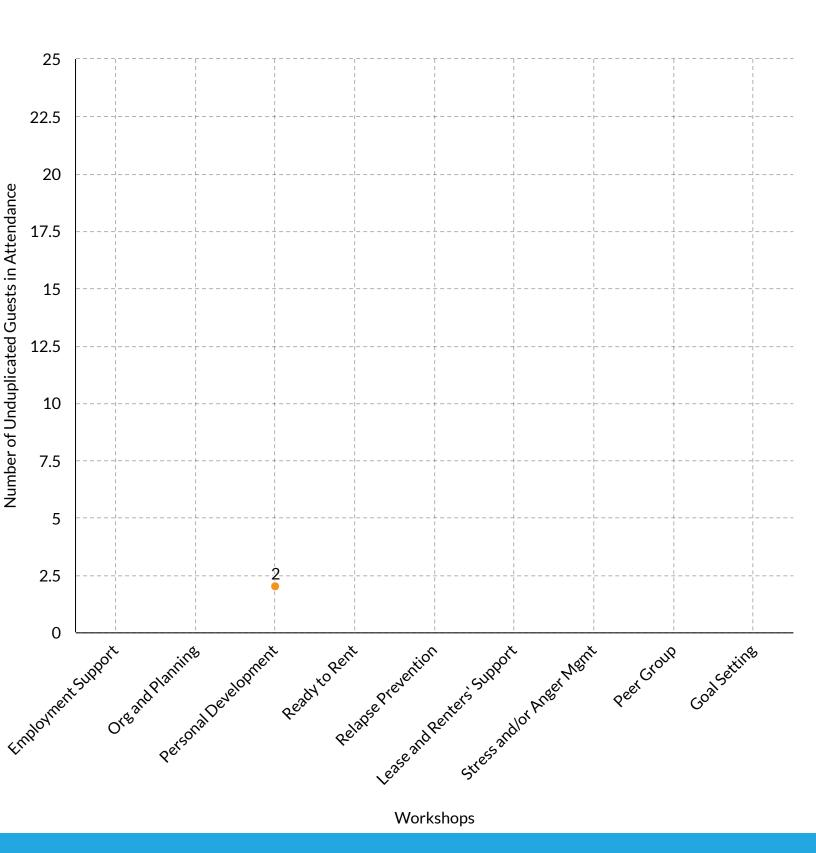
Weekly Services





Each Service Category is comprised of a multitude of services that are available to the guests. A guest may receive multiple services recorded under one category based on their need. The total count of possible guests will reflect the fluctuation of all guests throughout the time frame captured, which may surpass the end of week "in-house count".

Weekly Workshops



The total count of possible guests will reflect the fluctuation of all guests throughout the time frame captured, which may surpass the end of week "in-house count".

Project Year to Date Successes

Employed

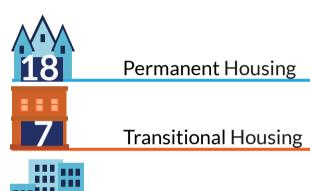
23 of 247

Housed

33 of 147

Exited with Gained Income

2 of 147





Institution

Temporary Housing

PYTD Success Terms

(147 guests have exited PYTD)

Housed:

Guests that exited and obtained temporary, transitional or permanent housing as of project year to date.

Permanent Housing:

The guest must be the tenant on a lease (or sublease) for an initial term of at least one year that is renewable and is terminable only for cause.

Temporary Housing:

The guest declares they are living on a temporary basis with family or friends.

Transitional Housing:

The guest lives in housing for a defined time period and may include supportive services.

Institution:

The guest lives in:

- Foster Care Home or Foster Care Group Home
- Psychiatric Hospital or other Psychiatric Facility
- Substance Abuse Treatment Facility or Detox Center
- Hospital or Residential Non-Psychiatric Medical Facility
- Jail, Prison or Juvenile Detention Facility
- Residential Project or Halfway House with no homeless criteria
- Long-term Care Facility or Nursing Home

Employed:

Guests that arrived employed at time of intake or gained employment during their stay at the shelter as of project year to date.

Exited with Gained Income:

Guests that exited and gained income (employment, benefits, pension, retirement, etc.) during their stay at the shelter as of project year to date.



All SHRA reports are accessible on the SHRA.org website, under Find HousingEmergency Housing and Homeless Resources- X Street Navigation Center: https://www.shra.org/x-street-navigation-center/

Please refer all inquiries to SHRA Homeless Innovations Department:
Shelter Information
(916) 440-1382
HIQuestions@shra.org

All data is pulled from the Homeless Management Information System and represents a snapshot in time. Data is subject to change as it is reviewed and corrected.