Sacramento Emergency Rental Assistance (SERA2) Program

Monthly Report - November 2021



2021 Disbursement Summary

City November

Families Assisted: 16 Total
Disbursement:
\$93,758.55

County November

Families Assisted: 722 Total Disbursement: \$3,536,781.37

Combined November

Families Assisted: 738 Total
Disbursement:
\$3,630,539.92

City Program to Date

Families Assisted: 3,894 Total
Assistance
Provided:
\$29,695,131.91

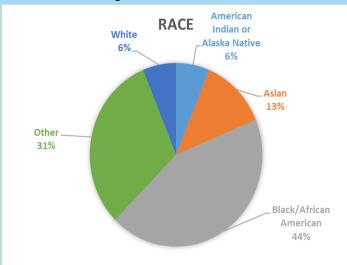
County Program to Date

Families Assisted: 6,243 Total
Assistance
Provided:
\$45,699,417.43

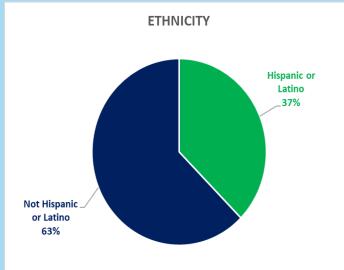
Combined Program to Date

Families Assisted: 10,137 (38% City, 62% County) Total
Assistance
Provided:
\$75,394,549.34

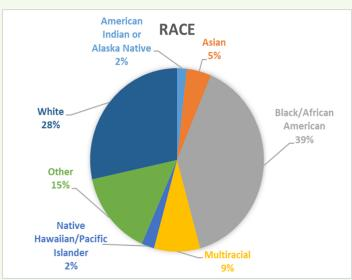
City November



*Excludes < 1% No Response
City November

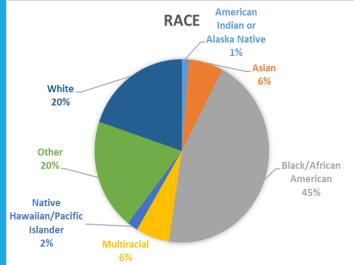


County November



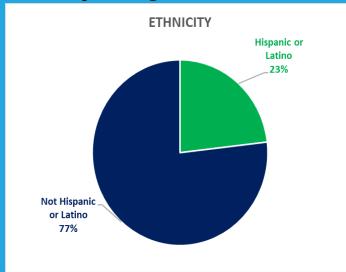
^{*}Excludes < 1% No Response

City Program to Date

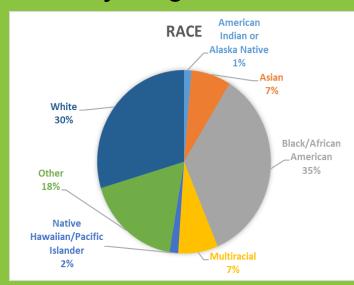


*Excludes < 1% No Response

City Program to Date

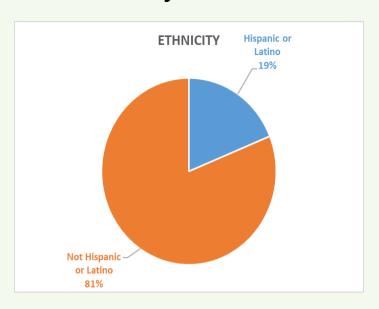


County Program to Date

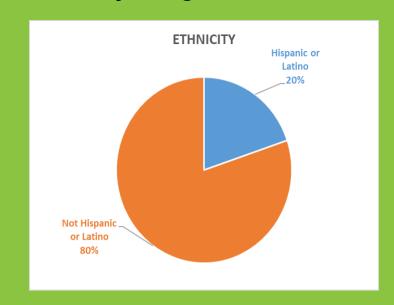


^{*}Excludes < 1% No Response

County November

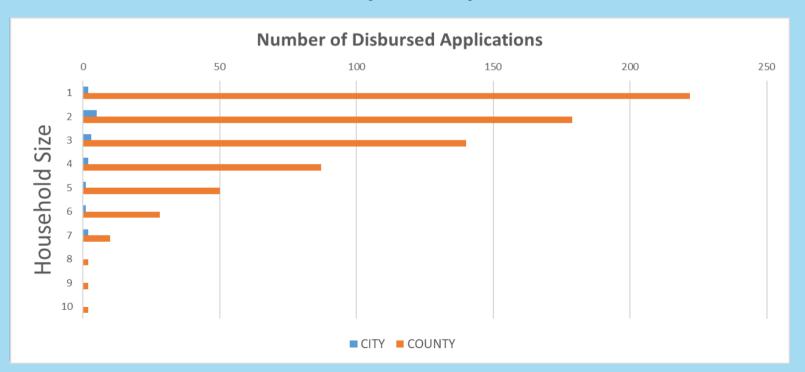


County Program to Date

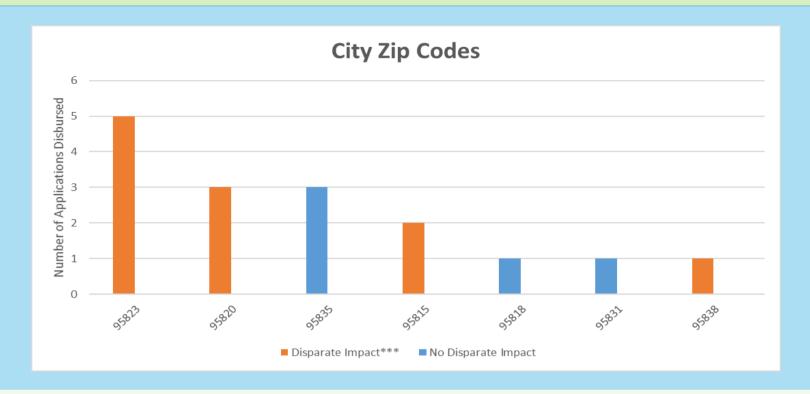


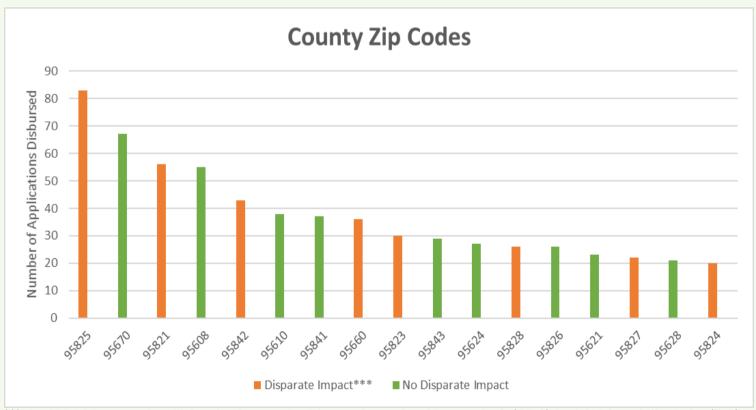
November Disbursements By Household Size

City/County



November Top Disbursement Zip Codes





***The SERA2 Program is utilizing the Centers for Disease Control and Prevention's (CDC) Social Vulnerability Index (SVI) which evaluates 15 social factors grouped by socioeconomic status, household composition and disability, minority status and language, and housing type and transportation to calculate the social vulnerability score to identify communities disproportionately impacted by COVID-19.

SERA2 | Spotlight

Thank you again for everything you and your team has done for our residents here. Without you I am not sure if we would have made it thru this whole thing... Maybe 2022 will allow us to get back to in person contact and I can shake everyone's hands... - J (Landlord)



www.shra.org/sera November/2021