

NORTHERN CALIFORNIA & NORTHERN NEVADA





MEADOWVIEW Navigation center

Meadowview Navigation Center

Opened October 1, 2020

Weekly Report- March 10 to March 16, 2021

	Beds Filled %	Age	Services: Meals and Bed Nights
<u>As of Mar. 16th, 2021</u> 50 Guests	100%	18-24125-34935-541755-61962+14	Meals549Bed Nights302
Project Year to Date (PYTD)		18-24 5 25-34 19 35-54 67	Meals 8,957



Meals and Bed Nights:

Each week the on-site service provider reviews data and makes corrections. These corrections can only be reflected on the next report in the PYTD total.

Prior Zip Codes of Referrals

Week

95608	■ 2%
95624	4%
95811	19%
95812	2%
95814	9%
95815	11%
95816	4%
95817	2%
95818	2%
95820	2%
95821	2%
95822	6%
95823	19%
95824	2%
95826	2%
95832	9%
95833	4%
95838	2%
95864	2%

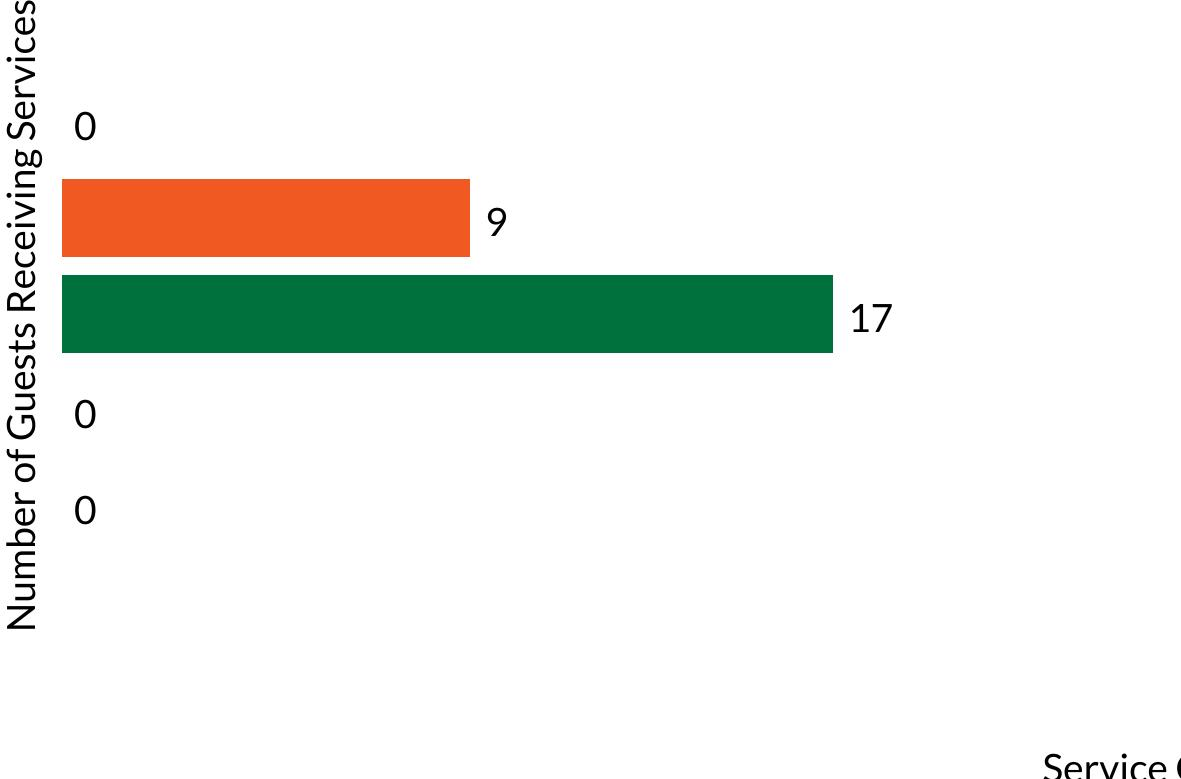
Prior Zip Code:

The Guest self-reports in the Shelter Survey the location of where they resided prior to entry into the shelter. The individual zip code counts may increase/decrease without proper accounting from the prior weekly totals in the PYTD section. This is due to a delay in the verification of a Guest's prior address. Without a verified address the Guest is placed temporarily with a zip code tied to the area reported. Once an address is verified, the update is recorded on the next report.

PYTD

95608	■ 2%
95624	■ 2%
95630	2%
95670	1%
95758	1%
95811	17%
95812	1%
95814	13%
95815	6%
95816	4%
95817	7%
95818	2%
95820	4%
95821	1%
95822	8%
95823	25%
95824	■ 2%
95825	1%
95826	L 1%
95829	1%
95832	6%
95833	2%
95838	2%
95843	1%
95864	

Weekly Service Summary



Income and Benefits Assistance

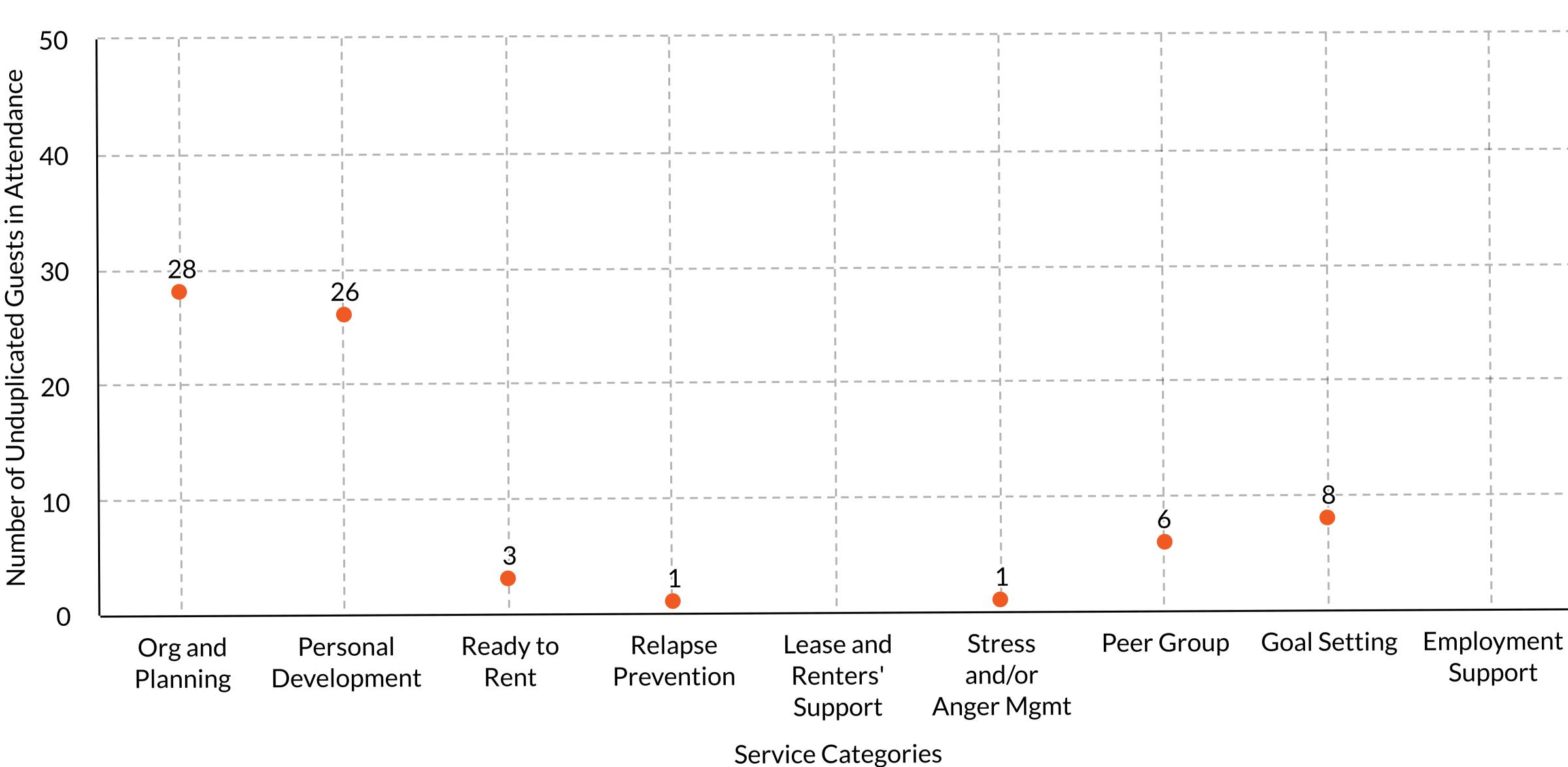
Employment

Each Service Category is comprised of a multitude of services that are available to the Guests. A Guest may receive multiple services recorded under one category based on their need. The total count of possible Guests will reflect the fluctuation of all Guests throughout the time frame captured, which may surpass the end of week "in-house count".

Service Categories

Housing Assistance – Mental Health Support – Health Care Support

Weekly Workshops



time frame captured, which may surpass the end of week "in-house count".

The total count of possible Guests will reflect the fluctuation of all Guests throughout the

Project Year to Date Successes

Employed

7 of 137

Housed

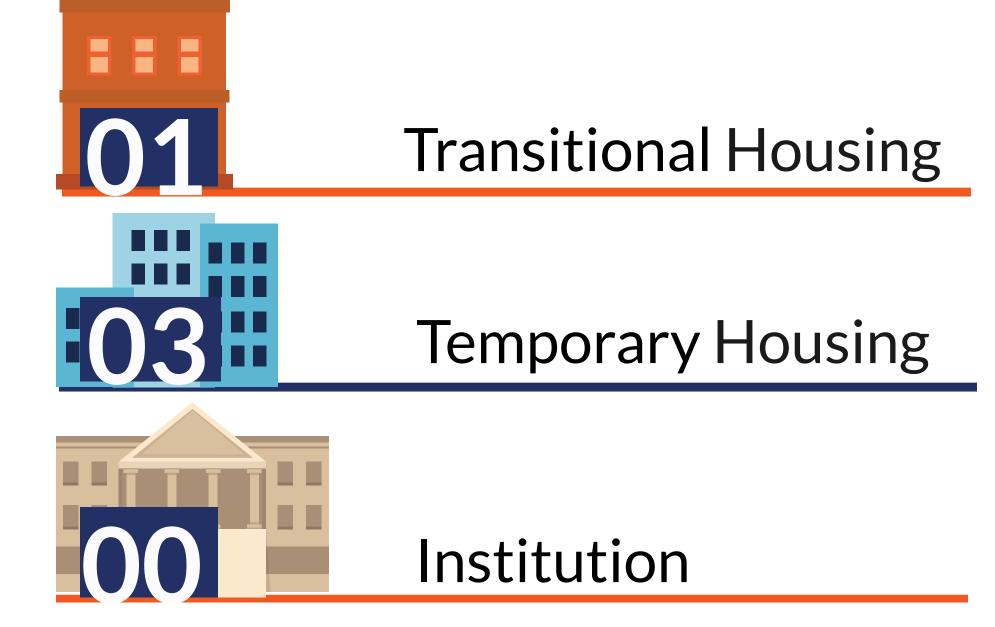
14 of 87



Permanent Housing

Exited with Gained Income

4 of 87



PYTD Success Terms

(87 Guests have exited PYTD)

Housed:

Guests that exited and obtained temporary, transitional or permanent housing or reside at an institution as of project year to date.

Permanent Housing:

The Guest must be the tenant on a lease (or sublease) for an initial term of at least one year that is renewable and is terminable only for cause.

Temporary Housing:

The Guest declares they are living on a temporary basis with family or friends.

Transitional Housing:

The Guest lives in housing for a defined time period and may include supportive services.

Institution:

The Guest lives in:

- Foster Care Home or Foster Care Group Home
- Psychiatric Hospital or other Psychiatric Facility
- Substance Abuse Treatment Facility or Detox Center
- Hospital or Residential Non-Psychiatric Medical Facility
- Jail, Prison or Juvenile Detention Facility
- Residential Project or Halfway House with no homeless criteria
- Long-term Care Facility or Nursing Home

Employed: Guests that arrived employed at time of intake or gained employment during their stay at the shelter as of project year to date.

Exited with Gained Income:

Guests that exited and gained income (employment, benefits, pension, retirement, etc.) during their stay at the shelter as of project year to date.





All Reports are accessible on the SHRA.org website, under Find Housing-Emergency Housing and Homeless Resources- Meadowview Navigation Center: <u>https://www.shra.org/meadowview-navigation-center/</u>

All data is pulled from the Homeless Management Information System and represents a snapshot in time. Data is subject to change as it is reviewed and corrected.

